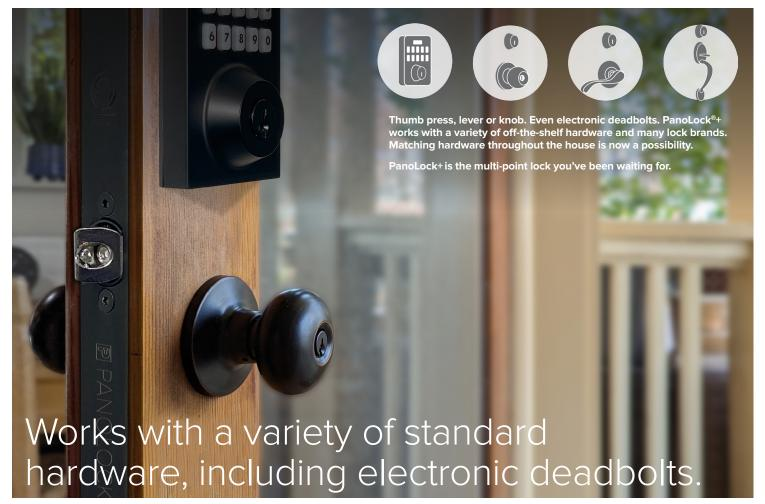




PanoLock* + is the first and only multi-point lock that works with a wide variety of off-the-shelf hardware, including electronic deadbolts! That's affordable security and performance for every entry door.









PanoLock+ Square Adapter.







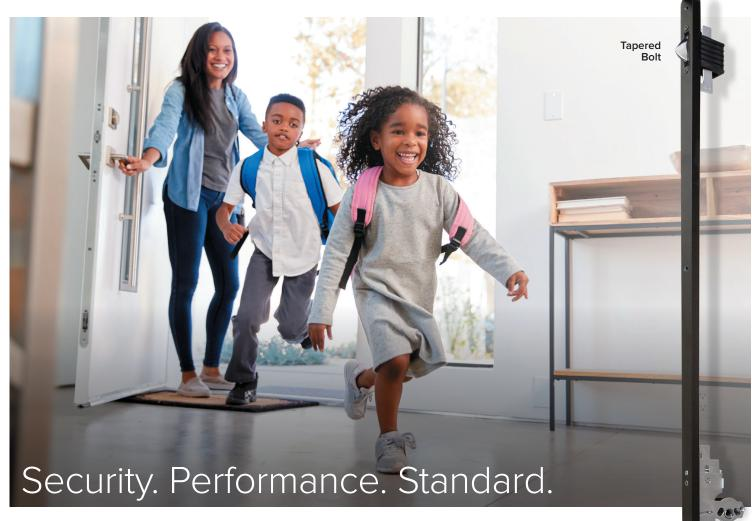
Use of multi-point locks has been limited, primarily due to high cost, difficult installation and operation, and the limitations of dedicated handset hardware that are required for each manufacturer's lock offering.


PanoLock®+ works with off-the-shelf hardware. Schlage, Kwikset, Emtek, Gatehouse, Baldwin, Brinks, and Defiant.* And more.

PanoLock+ integrates with many brands and a variety of locksets through an innovative system of adapters.*



* Please refer to our website to verify that your preferred locksets have been tested for compatibility with PanoLock+. https://www.enduraproducts.com/panolock-plus/





A. Tapered bolt. Unlike other locks that tend to catch, PanoLock+'s tapered bolts engage easily, even when the door is out of alignment.

B. Adjustable roller strike. Rollers lower operating force and allow the tapered bolt to gently snug the door panel against the weatherstrip.

Easy to live with.

A simple turn of the deadbolt operates both tapered bolts smoothly and the handle-set operates the handleset latch. Three points of secure contact. PanoLock+ is easy to live with, even after years of use.

Secure performance.

PanoLock+ delivers the strength of three locking points for uncompromised protection. No weak hooks or catches. Just tested, proven strength.

Handleset Latch



Easy to work with.

PanoLock+ is flexible. Handing and swing can be set in the shop, reducing the number of SKUs.

- · No dedicated hardware required.
- · No need for dedicated panels.
- · No difficult installation.
- · No expensive templates.

It's easy to say yes to PanoLock+.

Faceplate Finishes

Bronze





White Anodized

Sizes 6/8 8/0

Anodized

Adjustable Strike Plate Finishes



Victorian

Bronze





Satin

Nickel

Bright Brass







Black

Stainless Steel

Tested and proven.

PanoLock+ has been extensively tested and proven to perform, even in severe conditions. During structural testing, PanoLock+ withstood winds up to 200 mph. Additional testing included:

- Operating torque/force tested as low as 2 in/lbs with select handle sets.
- Durability Cycle Testing Passed 100,000 cycles.
- · Air infiltration and exfiltration Tested to A2.
- · Water Infiltration and Exfiltration Tested DP60 with Z-Articulating Cap sill.
- · Impact/Forced Entry Resistance Tested Grade 40.



CLEARY MILLWORK 800-899-4533 **WHOLESALE DOORS** 800-225-4252





CLEARYMILLWORK.COM





MILLWORK **Wholesale Doors** COMMERCIAL DIVISION